WEBAC_® Injection Tubes



Range of application

- Sealing of construction joints in concrete construction (National Test Certificate)
- Structural, elastic or bonding installation of concrete building structures
- · Additional sealing of joint tapes or joint plates

Properties

- Easy and quick installation at all levels and angles
- Minimum injection resin consumption due to optimal tube sizes

Test certificates

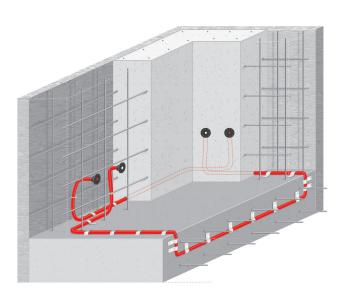
WEBAC. Injection Tube AB

• National Test Certificate in combination with WEBAC. 1403P/1405

WEBAC₈ Injection Tube Type 2

National Test Certificate in combination with WEBAC. 1405

Example





www.webac.de

WEBAC_® Injection Tubes

WEBAC. Injection Tube AB

Perforated plastic tube

Ø internal: 6 mm, Ø external: 12 mm

National Test Certificate in combination with WEBAC. 1403P and WEBAC. 1405

WEBAC. Injection Tube Type 2



Perforated tube with double fabric membrane

Ø internal: 6 mm, Ø external: 12 mm

National Test Certificate in combination with WEBAC. 1405

WEBAC-Chemie GmbH Fahrenberg 22 22885 Barsbüttel Germany Tel. +49 40 67057-0 Fax +49 40 6703227 info@webac.de

www.webac.de

Injection- and ventilation adapter with sealing cap Tube connector Cone screw plug Clamps with hole Plug-in clamp

Thumb rule for material consumption

Tube and other accessories

(referring to 10 linear meters)

WEBAC. Injection Tube	10 m
Injection- and ventilation adapter	2 pcs
with cone screw plugs and sealing caps	
or shuttering packers K	2 pcs
Clamps with hole additionally nails or screws	
or plug-in clamps	68 pcs
Injection resin (reference values only):	
Filling of tube volume	≈ 0.2 kg
Injection	≈ 1–3 kg

WEBAC_® Injection Tubes

Installation

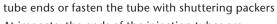
- Preferably, install WEBAC. Injection Tube centrally in the building component (III. 1)
- · Max. length per installation section: 10 m
- In case of very high wall thicknesses (d > 60 cm), install the tube at a distance of ≈ 25 cm from the waterside (for tube installation in corners, see III. 2)
- · Keep to minimum concrete cover (5 cm)
- · Fasten with clamps/plug-in clamps at least every 15 cm, halve fastening distance on uneven ground and when changing direction
- Fastening in full contact with the substrate
- · Avoid shifting or floating during concreting

- · Either plug end pieces (with sealing cap) onto the
- At impacts, the ends of the injection tubes are overlapped by ≈ 5 cm (III. 3a), whereby in the case of WEBAC. Injection Tube Type 2 (III. 3b) one of the two tubes is taped in this area to prevent premature penetration of the injection resin

Substrates must be solid, clean, dry and firm, free of brittle and separative substances (oils, grease, etc.) and cement paste layers and rust structures. The

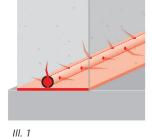
Injection

- · Check the injection hose for free flow (compressed air or water)
- Fill the injection section with injection resin via injection packer until injection resin emerges at the associated hose end (venting of the hose).
- Better results are achieved at constantly low pressure
- · Max. injection pressure: 80 bar
- the injection resin



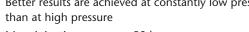
into the next injection section

surface must be even.

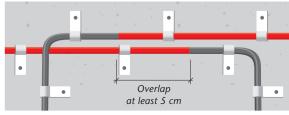




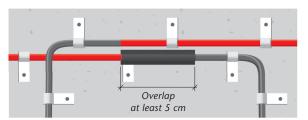
III. 2



· Carry out a secondary injection within the pot life of







WEBAC-Chemie GmbH Fahrenberg 22 22885 Barsbüttel Germany Tel. +49 40 67057-0 Fax +49 40 6703227 info@webac.de

www.webac.de

WEBAC_® Injection Tubes

Product data	
Delivery form	<mark>Unit</mark> 100 m
Storage	Prevent from mechanical damage

Occupational safety

The safety regulations of the industrial trade associations and the WEBAC Safety Data Sheets are to be observed at all times when working with this product. Safety data sheets according to Regulation (EC) No. 1907/2006 (REACH) must be accessible to all persons responsible for occupational safety, health protection and the handling of materials. For further information, please see the separate information sheet "Occupational Safety" in our product catalog or www.webac.com.

Waste disposal

It is not possible to dispose of containers at production facilities or delivery warehouses. For more detailed information, please see the separate information sheet "Disposal Notes" in our product catalog or www.webac.com and the safety data sheets.



WEBAC-Chemie GmbH Fahrenberg 22 22885 Barsbüttel Germany Tel. +49 40 67057-0 Fax +49 40 6703227 info@webac.de

www.webac.de